
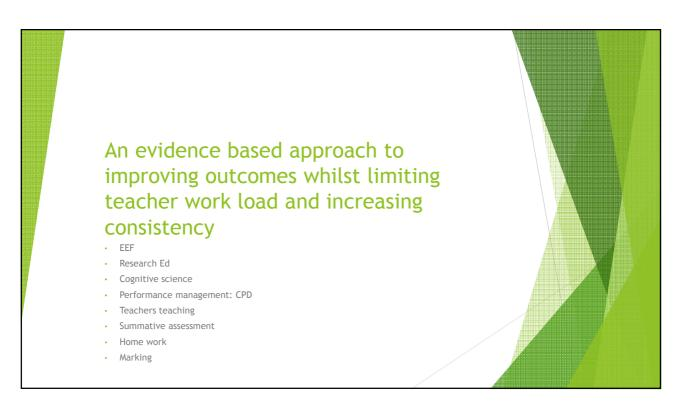
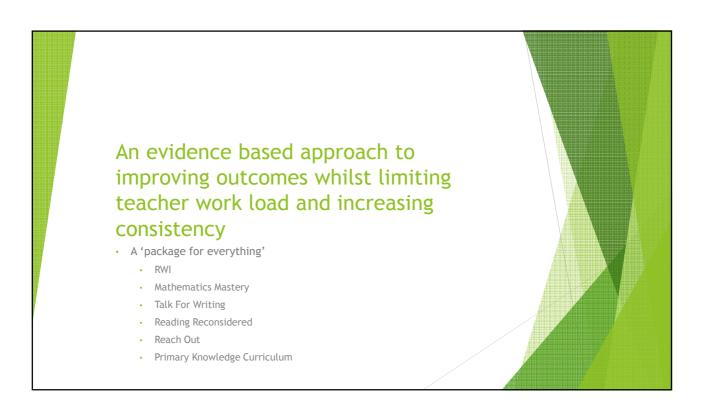


	Reading Explore data in detail	Writing Explore data in detail	Maths <u>Explore data</u> in detail	
Progress score for disadvantaged pupils	4.38	1.60	6.08	-
Confidence interval ?	0.9 to 7.9	-1.6 to 4.8	3.0 to 9.1	
Number of disadvantaged pupils	12	12	12	-
Disadvantaged pupils with adjusted scores	0	0	0	-
National average for non- disadvantaged pupils ?	0.32	0.27	0.37	_
Switch comparator ?				_

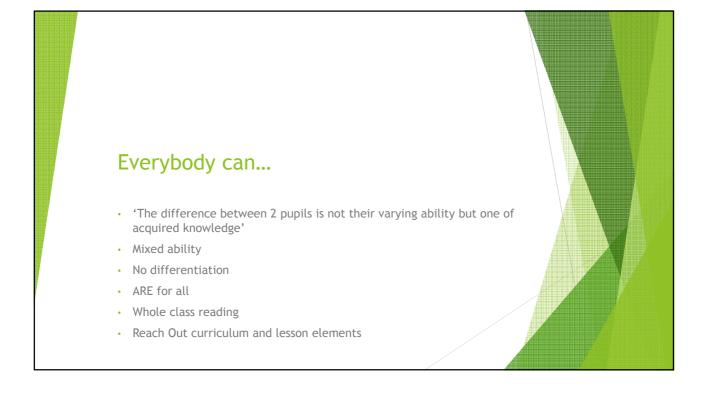












Everybody can...

Story of year 6 2019

- 92% ARE
- 4 pupils did not achieve ARE (1pupil 1 mark away!)
- 72% on track at beginning of year
- Expectation, expectation, expectation
- Relentless teaching of the core aspects of the year 6 curriculum
- PiXL interventions

